

Hanham Dental Laboratory





24-28 Albert Road St Philips Bristol BS2 0XA

Tel: +44 (0)117 9803660

Email: Advice@Hanhamdentallab.co.uk

Web: www.HanhamDentalLab.co.uk

Corporate Body:

Surgeons Name:

GDC Number:

Acc Ref:

Address:

Telephone:

Date/Time Required:

Patients Name/ ID: *Name required for

sports mouthguard

Delivery Address (if different to surgery address)

Email:

All work returned using Royal Mail 24 tracked post ASAP. If you require a different form of delivery please choose from the following options (Please tick)

o SPECIAL DELIVERY BEFORE 1PM

o EXPRESS SERVICE; SPECIAL DELIVERY & 2 DAY TURN AROUND

LAB USE ONLY Order No Tech Date Received Mat I ot Items Received Final Check Mods Inspected LAB NOTES

Appliance to be made on:

o Upper o Lower

o Soft

o Dual Laminate

o Hard*

o 1mm*

o 2mm*

o 3mm o 4mm

*HARD NIGHTGUARDS AVAILABLE IN 1 OR 2MM ONLY

NIGHTGUARDS

RETAINERS

Hard Ortho Retainer*

o 0.5mm

o 0.75mm

*Finished straight across the gingival margin unless otherwise specified

o Bonded Retainer

(with positioning jig)

o Hawley Retainer

(natural pink as standard)

SPECIALIST SPLINTS

- *o B-Splint (Upper 3-3)
- *o Long Term B-splint (Full U+L)
- *o Tanner Splint (Lower)
- *o Michigan Splint (Upper)
- *o Plane/Relaxation (Upper)
- *o Anti Thumb Sucking Device (Upper)
- o Kois Deprogrammer

*APPLIANCES MADE IN DUAL LAMINATE **UNLESS OTHERWISE SPECIFIED**

ANTI-SNORING DEVICES

OrthoApnea

o Clear o Blue

o Fixed

o Adjustable

FOR ALL ANTI SNORING DEVICES A PROTRUSIVE BITE REG IS REQUIRED AT 75% PROTRUSION AND OPEN 3-4mm

WHITENING & FLUORIDE TRAYS

Reservoirs:*

o Yes

*If required reservoirs will be placed on all teeth unless specified

Gingival Overlap:*

o None o 1mm o 2mm

*All trays finished at the clinical crown of the tooth unless specified

o Fluoride Tray

DIGITAL 3D SCAN (Inc. Storage)

ACCESS:*

o EMAIL

o CD

*IMPS will not cast unless an appliance is required

Please provide the surgery with:

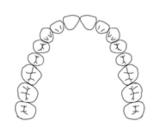
o Work Tickets

o Price List

o Free Post Labels

o Sports Guard Colour Guide

ADDITIONAL NOTES





In the event that the prescriber has supplied some of the materials etc for incorporation in this manufactured custom-made dental appliance, then this particular appliance cannot be guaranteed to fully meet with the relevant

essential requirements set out in Annex I of the Medical Devices Directive.
HEALTH AND SAFETY REMINDER To comply with the COSHH Regulations and BDA good practice, impressions and other appliances should be suitably decontaminated and disinfected before passing these entities to the laboratory.

* Sports Mouthguards & Aligners * P.T.O.....

GDC CERTIFICATES AND INFECTION CONTROL POLICY CAN BE FOUND ON OUR WEBSITE

SPORTS MOUTHGUARDS

O HDL SINGLE LAYER (IDEAL FOR CHILDREN WITH MIXED DENTITION) NAME INSERTED HAS A MAXIMUM OF 10 CHARACTERS IN A SINGLE LAYER MOUTHGUARD

o HDL PRO LAMINATED (IDEAL FOR ALL ADULT SPORTS)

AN OPPOSING MODEL IS ADVISABLE WHEN REQUESTING A PRO LAMINATED MOUTHGUARD

Please tick in which sports the mouthguard will be used: o Hockey o Rugby o Lacrosse o Boxing o MMA o Football o Cricket If not mentioned then please write it here:

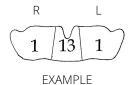
o 1. Black o 13. White 0.25 Cerise o 14. Yellow o 26. Sandstone o 2. Dark Blue o 3. Maroon o 15. Fl. Orange o 27. Cherry o 4. Silver o 16. Fl. Yellow o 28. Amethyst o 5. Gold o 17. Fl. Green o 29. Teal o 18. Clear o 6. Royal Blue o 30. Aussie yellow o 31. Metallic mint o 7. Lilac o 19. Fl. Pink o 8. Sky Blue o 20. Rac. Green o 32. Shrimp o 9. Green o 21. Brown o 33. Metallic green o 10. Pink o 22. Fl. Red o 34. Cornflower o 23. Apple o 11. Red o 35. Leaf green o 12. Turquoise o 24. Lavender

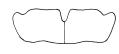
ADDITIONAL OPTIONS

(ON TOP OF BASE PRICE)

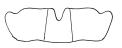
- o Striped Mouthguard (Specify On Diagrams Below)
- o Union Jack Design Mouthguard
- o Custom Graphic (Pro Lam Only) On Labial Surface *No Trade Marked Logos*

PLEASE GIVE DESCRIPTION OF GRAPHIC IN ADDITIONAL NOTES

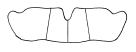




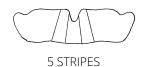
2 STRIPES



3 STRIPES



4 STRIPES

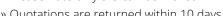


All Mouthguards to be made on the UPPER arch and cut back to the first molar unless otherwise specified



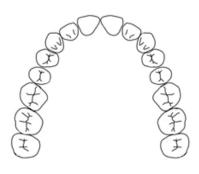
ALIGNER TREATMENT PLAN REQUEST

- » A silicone putty & wash impression must be used for accuracy
- » Please note only 3-3 can be moved
- » Quotations are returned within 10 days
- » Email address for treatment plan: ___

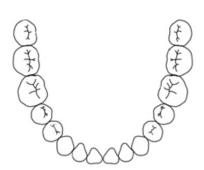




Upper arch teeth to be moved



Lower arch teeth to be moved



IN ORDER FOR US TO CHECK THE BITE PLEASE SEND IN BOTH ARCHES EVEN IF ONLY ONE ARCH IS TO BE ALIGNED

ADDITIONAL NOTES